

miami international airport

CARGO GLOBAL 2024 GATEWAY 2024



CARGO & TRADE STATISTICS

#1 In USA In Intl Freight 2.76 Million
U.S. Tons
Total
Freight

59% Import/
Export

In-Transit

TONNAGE
81% International
19% Domestic

82% All Imports
76% All Exports

\$74.6

Billion

MIA Air Trade Value

90%
Florida's total air imports/exports
by dollar value

TONNAGE

88% Freighter
Aircraft

Passenger
Aircraft

CARGO FACILITES

24 Cargo Buildings, Total Warehouse Space

2.8 Million sqft 260,129 sq m

Temperature Controlled Space

466,372 sqft
43,327 sq m

Cargo Aircraft
Parking Positions

74

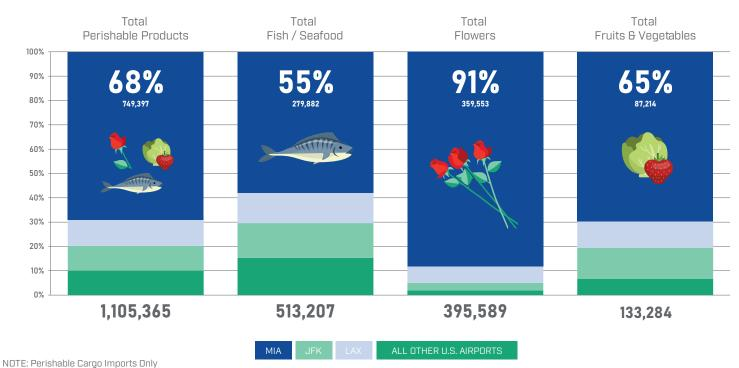


MIA Top Commodity Groupings - 2023			
Exports	Tons	Dollars	
Industrial Machinery / Tools / Parts	111,503	\$8,189,030,892	
Electronic Devices	53,535	\$10,733,837,565	
Vehicles & Parts	18,386	\$318,891,667	
Pharmaceuticals	14,593	\$4,995,606,740	
Plastics	14,099	\$555,094,751	
Imports	Tons	Dollars	
Cut Flowers, Live Trees, Plants & Bulbs	377,366	\$1,823,760,028	
Fish, Crustaceans & Aquatic Invertebrates	276,516	\$2,424,759,255	
Edible Vegetables & Certain Roots & Tubers	51,493	\$102,609,325	
Edible Fruits & Nuts; Citrus Fruit or Melon Peel	35,385	\$87,052,415	
Electronic Devices	30,739	\$6,078,231,639	

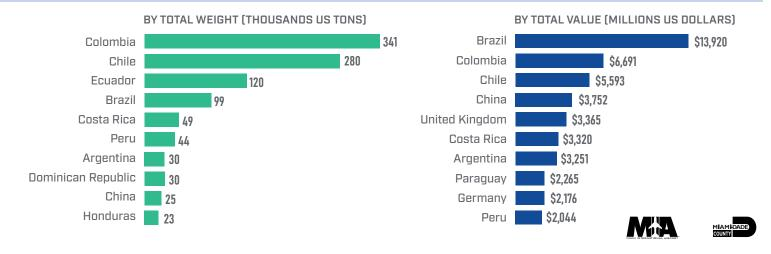
MIA Trade with All Regions - 2023			
	Total Tons	Total Dollars	
SOUTH AMERICA	954,244	\$37,073,858,901	
CENTRAL AMERICA	127,428	\$7,001,790,984	
EUROPE	94,614	\$13,408,767,822	
ASIA	53,166	\$10,051,966,017	
THE CARIBBEAN	43,023	\$2,436,397,809	
NORTH AMERICA	17,159	\$2,340,722,910	
THE MID-EAST	10,680	\$1,731,387,098	
AFRICA	5,272	\$372,482,295	
OCEANIA	1,451	\$195,797,242	
All Regions	1,310,038	\$74,613,171,078	

NOTES: Mexico is included in North America • Origin/Destination Trade Only • Does not include In-Transit Freight

MIA LEADS ALL U.S. AIRPORTS IN PERISHABLE CARGO 2023 (U.S. TONS)



MIA - TOP TRADE PARTNERS 2023





MIA VICC

- · 4 stories high
- 1.4 million sq. ft. of cargo processing space
- Handle 1.8 million metric tons of cargo
- 10 aircraft parking positions with hydrant fueling

MIA PHARMA GATEWAY

- IATA Designated Pharma gateway
- CEIV Pharma certified companies: American Airlines Cargo, Amerijet,
 Atlas Air, Avianca Cargo, LATAM, DHL Global Forwarding, Swissport Cargo Services,
 Kuehne+Naael and Tri-Star Airport Handlina
- Pharma imports and exports totaled 16,325 US tons valued at \$5.56 billion in 2023
- Founding member of the Pharma. Aero global association

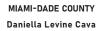
MIA FTZ

- · Designated FTZ magnet site
- Creates new synergies and opportunities for on-airport business development
- LATAM Group is the first approved FTZ operator

MIA APHIS FACILITY

The MIA Animal & Plant Health Inspection Service Facility consolidates the fuctions of Veterinary Services and Plant Protection & Quarantine into a single site.

More than 4,000 tons of live animals transit through MIA, at a total value of over \$300 million.





BOARD OF COUNTY COMMISSIONERS

Oliver G. Gilbert, Ill Chairman

Anthony Rodriguez Vice Chairman Oliver G. Gilbert, Ill District 1

Marleine Bastien

Keon Hardemon District 3

Micky Steinberg District 4

Eileen Higgins District 5

Kevin M. Cabrera

Raquel A. Regalado District 7

Danielle Cohen Higgins
District 8

Kionne L. McGhee District 9

Anthony Rodriguez
District 10

Roberto J. Gonzalez
District 11

Juan Carlos Bermudez
District 12

René Garcia District 13

Juan Fernandez-Barquin, ESQ.
Clerk of the Courts &
Comptroller

Pedro J. Garcia

Property Appraiser

Geri Bonzon-KeenanAv County Attorney

Ralph Cutié
Aviation Director
& Chief Executive Officer





Miami-Dade County provides equal access and equal opportunity in employment and services and does not discriminate on the basis of disability. "It is the policy of Miami-Dade County to comply with all of the requirements of the Americans with Disabilities Act."





